GAGGENAU



Controls at the top

Right-hinged BS 470 612

Stainless steel-backed full glass door Width 24" (60 cm)

Left-hinged

BS 471 612

Stainless steel-backed full glass door Width 24" (60 cm)

Included accessories

- 1 Cooking container, stainless steel, perforated
- 1 Cooking container, stainless steel, unperforated
- 1 wire rack
- 1 plug-in core temperature probe
- outlet hose (118") on the appliance, interior diameter ¹⁸/16" (the water connection is the same as for the dishwasher)
- 1 water inlet hose,118" long (3m)
- 4 cleaning cartridge

Installation accessories

GZ 010 011 Aqua stop extension (7.2' long) Extension for water inlet and outlet.

Optional accessories

BA 010 301

Triple telescopic pull-out rack For Combi-steam oven.

BA 020 360

Cooking container, stainless steel, unperforated, 1 $^{9}/_{16}$ " (40 mm) deep, 5 at.

BA 020 370

Cooking container, stainless steel, perforated, 1 %16" (40 mm) deep, 5 qt. BA 020 380

Cooking container, non-stick, unperforated, 1 %16" (40 mm) deep,

5 qt.

BA 020 390 Cooking container, non-stick,

perforated, 1 %16" (40 mm) deep, 5 qt. CL S10 040

Cleaning cartridges, set of 4

For Combi-steam ovens. Part #17002490

Descaling tablets, set of 4. For Combi-steam ovens.

GN 010 330

Adapter for gastronorm insert and roaster.

GN 114 130

Gastronorm insert, stainless steel 1 1/2" deep, GN 1/3, half tray size Unperforated, 1.5 gt.



400 series Combi-steam oven BS 470/BS 471

- Handleless door / automatic door opening
- Fixed inlet and outlet water connection
- Cleaning system, fully automatic
- Large cavity
- 2 LED light sources
 External steam gene
- External steam generationSteaming without pressure
- Convection from 85°F 450°F at variable humidity levels of 0%, 30%, 60%, 80% or 100%
- Sous-vide cooking with accurate temperature regulation
- Full surface broil element behind glass ceramic, combinable with
- convection up to 450 °F and steamAutomatic programs
- Core temperature probe with estimation of cooking time
- Convection fan rotates in both directions for ideal heat distribution
- TFT touch display
- Centralized controls for easy use and intuitive operation
- Electronic temperature control
- from $85^{\circ}F 450^{\circ}F$
- Net volume 2.1 cu.ft.Star-K certified

Heating methods

Convection + 100 % humidity. Convection + 80 % humidity. Convection + 60 % humidity. Convection + 30 % humidity. Convection + 0 % humidity. Low temperature cooking. Sous-vide cooking. Broil level 1 (less intensive) + humidity. Broil level 2 (more intensive) + humidity. Broil + convection. Dough proofing. Defrosting. Regenerating.

Operation

Automatic door opening. Rotary knob and TFT touch display operation. Clear text display in 44 languages. Option to save individual recipes (incl. core temperature probe). Personalization of automatic programs. Information key with use indicators. Side-opening door opens up to 180° angle.

Features

Full surface broil element 2000 W behind glass ceramic. Steam removal. Misting. Three-point core temperature probe with automatic shut-off and estimation of cooking time. Automatic programs. Actual temperature display. Timer functions: cooking time, cooking time end, timer, stopwatch, long-term timer (Sabbath mode) Automatic boiling point detection. 2 x LED light (one on each side). Hygienic stainless steel cooking interior. 3 rack levels.

Home network integration for digital services (Home Connect) either via

GN 114 230

Gastronorm insert, stainless steel 1 1/2" deep, GN 2/3, full tray size Unperforated, 3 qt.

GN 124 130

Gastronorm insert, stainless steel 1 1⁄2" deep, GN 1/3, half tray size. Perforated, 1.5 qt.

GN 124 230

Gastronorm insert, stainless steel 1 1/2" deep, GN 2/3, full tray size Perforated, 3 qt.

GN 340 230

Gastronorm roaster in cast aluminum. GN 2/3, height 4", with 2 ½" lid non-stick. cable connection LAN (recommended) or wireless via WiFi. The use of the Home Connect functionality depends on the Home Connect services, which are not available in every country. For further information please check: home-connect.com.

Safety

Child lock. Safety shut-off. Cooled housing with temperature protection.

Cleaning

Cleaning program, fully automatic. Descaling program for the steam generator. Drying program. Automatic drying of the cavity at the end of the cooking process. Strainer filter, removable. Demo cleaning program.

Planning notes

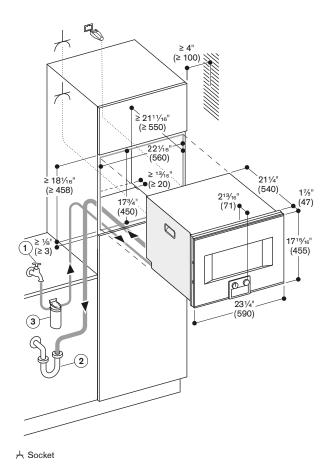
Door hinge not reversible. No other electrical appliances should be installed above the BS Combi-steam oven At no point may the outlet hose be positioned higher than the bottom edge of the appliance. The outlet hose must also be at least 4" lower than the appliance outlet (see drawing "drainage connection"). Inlet hose can be extended once. The outlet hose must not be longer than a maximum of 204". The water connection (1) for the inlet hose must always be accessible and not located directly behind the appliance. The connection of the outlet hose to the siphon (2) must not be directly behind the appliance and should be accessible. The front of the appliance extends 1 7/8" from the cabinet front. Consider the overhang when planning to open drawers next to the appliance. Plan a gap of at least 3/16" between the appliance and adjacent cabinets. When planning a corner solution, pay attention to the 90° door opening angle. The power outlet needs to be planned outside of the cut-out. NOTE: Water from reverse osmosis system must never be used.

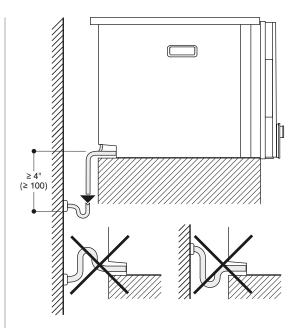
Please read the installation details regarding oven combination on pages 12–15.

Rating

Total rating 3.2 kW. Total Amps: 16 A. 208/220 - 240 V / 60 Hz Plan for a 47 ¼" connecting cable without plug (hardwire required). Plan for a LAN cable or connect via WiFi.

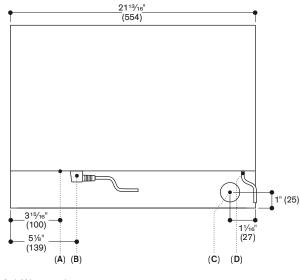
GAGGENAU






measurements in inches (mm)

View from rear

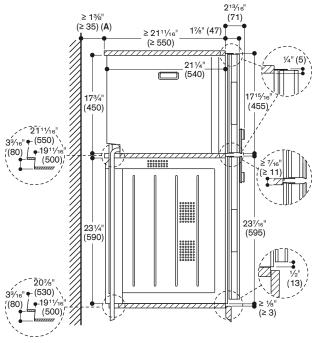


A: LAN connection B: Electric terminal box C: Water outlet D: Cold water inlet

Measurements in inches (mm)



Side view of BS 474/475 above BO



A: Only required if the water hoses for the BS steam oven cannot be accommodated in the corner recesses of the appliances.

Measurements in inches (mm)