PRG366WG

36-INCH GAS PRO GRAND® RANGE











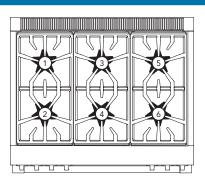
FEATURES & BENEFITS

- \bigstar 4 ExtraLow $^{ ext{ iny R}}$ burners for simmering, melting, or holding long durations
- 🖈 ExtraHigh Star® Burner—22,000 BTUs of power for searing or boiling
- \bigstar Hydraulic SoftClose® hinges prevent slamming for ultra smooth closing
 - True Convection system directs heat, cooking food faster and evenly
 - Superfast 2.5-hour self-clean mode-fastest in the industry

TECHNICAL DETAILS	
Circuit Breaker	15 A
Volts	120 V, 60Hz 3 Wire
Energy Source	Gas
Plug Type	120V-3 prong
Power Cord Length	65" (1,651 mm)
Gas Supply	3/4"
WARRANTY	
Limited Warranty, Entire Appliance, Parts and Labor	2 Year

SEE PAGE 2 FOR INCLUDED AND OPTIONAL ACCESSORIES

RANGETOP



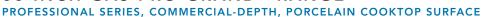
Total Number of Cooktop Burners	6
1 – Power of Back Left Burner BTU	15,000 and XLO
2 – Power of Front Left Burner BTU	22,000 and XHI / XLO
3 – Power of Back Center Burner BTU	15,000
4 – Power of Front Center Burner BTU	18,000
5 – Power of Back Right Burner BTU	15,000 and XLO
6 – Power of Front Right Burner BTU	18,000 and XLO
OVEN	
Oven Capacity	5.7 cu. ft.
Cooking Modes	<u>'</u>
Bake, Convection Bake, Roast, Broil	
Sabbath	Yes
Self-Clean	Yes
Telescopic Rack(s)	3
Interior Lights	2
Bake Power	23,700 BTU
Broil Power	17,500 (Infrared) BTU
Home Connect™ (Wi-Fi Enabled)	Yes
Cavity Interior Dimensions (HxWxD)	16 1/4" x 28" x 21 1/2"
Cavity Usable Dimensions (HxWxD)	11 1/4" x 25 3/8" x 19 1/2"
DIMENSIONS & WEIGHT	
Overall Appliance Dimensions (HxWxD)	35 3 /4" – 36 3 /4" × 35 15 / ₁₆ " × 27 7 / ₈ "
Required Cutout Size (HxWxD)	35 3/4 " – 36 3/4 " × 36" × 24" – 25 1/8 "
Not Weight	365 lbs

Overall Appliance Dimensions (HxWxD)	35 3/4 " – 36 3/4 " x 35 15/₁₆ " x 27 7/8 "
Required Cutout Size (HxWxD)	35 3/4 " – 36 3/4 " × 36" × 24" – 25 1/8 "
Net Weight	365 lbs.

★ THERMADOR® EXCLUSIVE

Page 1 of 6 11 / 18

PRG366WG 36-INCH GAS PRO GRAND® RANGE





ACCESSORIES (INCLUDED)

3 Telescopic Racks, Multi-Point Meat Probe, 1 Lg Broil Pan, Island Trim

ACCESSORIES (OPTIONAL)



PWOKRINGHC

Wok Ring



PAGRIDDLE

Professional Griddle, Sits on Top of Grates Over 2 Star Burners, High-Release Coating



PA36WTKG

Toekick



PALPKITGW

LP Conversion Kit Gas Pro Ranges (4 & 6 Burner)



Contact Customer Support

Propane Gas or Dual-Fuel Models Connected to LP Gas from 10,000 ft.–10,200 ft.



PA12CHPBLK

Chopping Block / Cutting Board



PA36WLBG

7" Low Back Backguard*



PAKNOBLUWG

Metallic Blue Knob Kit



PAALTKITGW

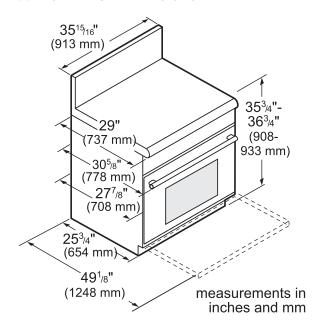
Natural Gas Models from 5,400 ft.-10,200 ft.

Page 2 of 6 11 / 18

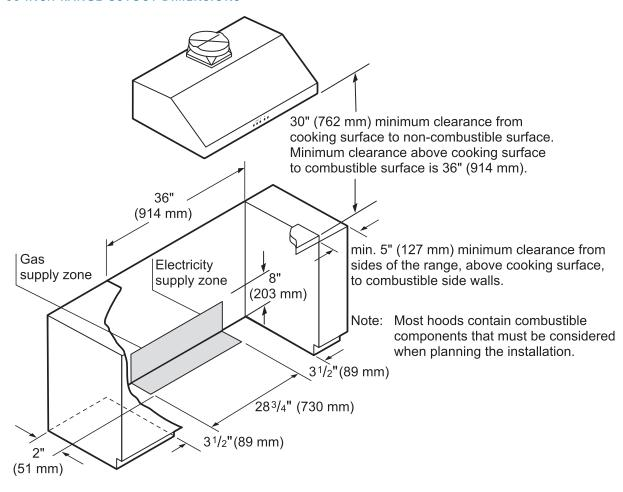
^{*}Models PCG305xx, PRD305xx, and PRD606xx are suitable for 0" rear clearance to combustible surfaces. All other models: when using the included Island Trim a minimum 6" (152 mm) rear clearance is required to a combustible surface. When installing against a combustible surface, a Thermador Down Backguard is required for a 0" rear clearance to the combustible surface. A Thermador Low Backguard must be purchased separately. A rear clearance to a surface covered in a noncombustible material (metal, ceramic tile, brick, marble, or stone) is 0" when using the included Island Trim. Clearances of less than 6" (152 mm) should be approved by the local codes and/or by the local authority having jurisdiction. Clearances from non-combustible materials are not part of the ANSI Z21.1 scope and are not certified by CSA.



36-INCH RANGE DIMENSIONS



36-INCH RANGE CUTOUT DIMENSIONS

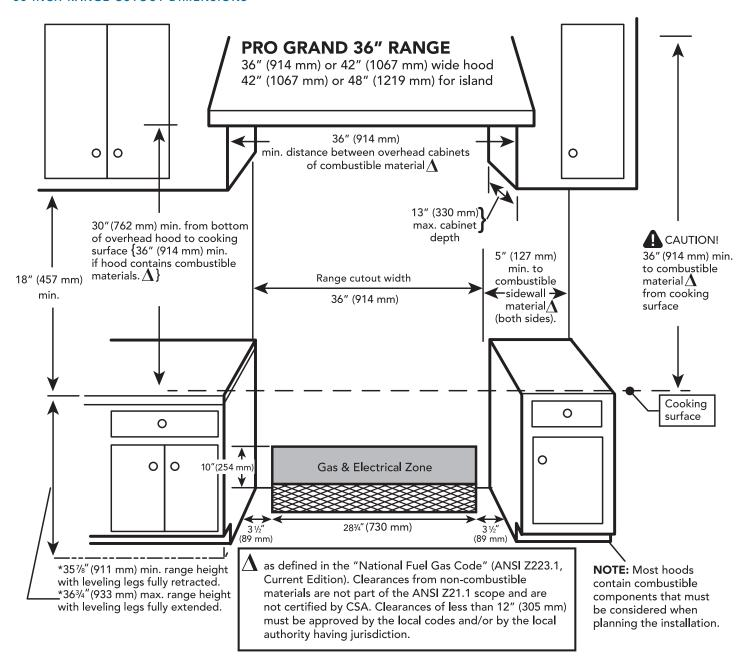


Page 3 of 6 11 / 18



PROFESSIONAL SERIES, COMMERCIAL-DEPTH, PORCELAIN COOKTOP SURFACE

36-INCH RANGE CUTOUT DIMENSIONS



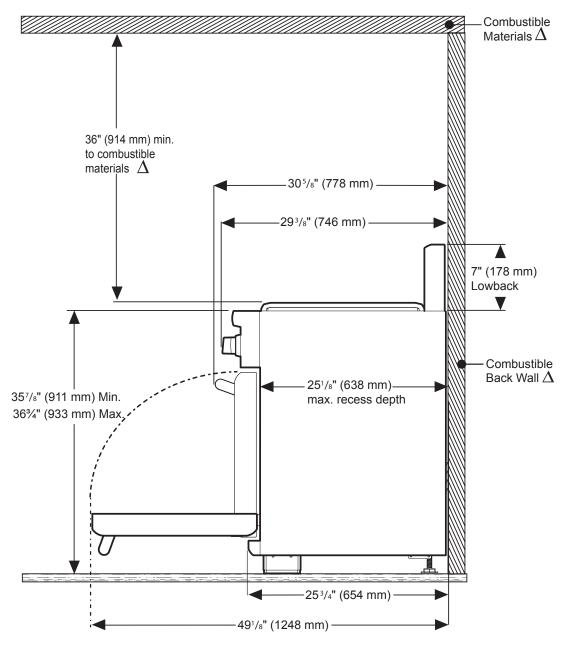
Page 4 of 6 11 / 18



PROFESSIONAL SERIES, COMMERCIAL-DEPTH, PORCELAIN COOKTOP SURFACE

36-INCH RANGE DIMENSIONS AND CLEARANCE REQUIREMENTS WITH "LOW BACK"

NOTE: A 36-inch minimum clearance is required between the top of the cooking surface and the bottom of an unprotected cabinet. A 30-inch clearance can be used when the bottom of the wood or metal cabinet is protected by not less than 1/4 inch of a flame retardant material covered with not less than No. 28 MSG sheet steel, 0.015 inch (0.4 mm) thick stainless steel, 0.024 inch (0.6 mm) aluminum, or 0.020 inch (0.5 mm) thick copper.



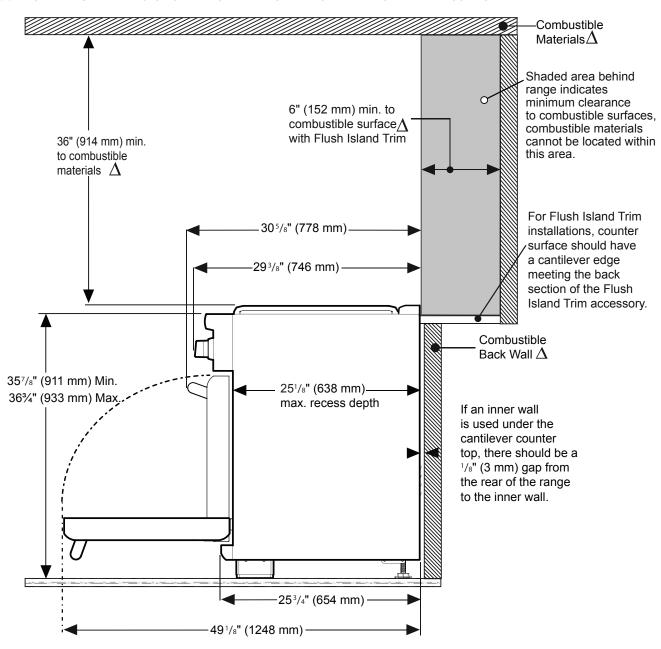
⚠ As defined in the "National Fuel Gas Code" (ANSI Z223.1, Current Edition). Clearances from non-combustible materials are not part of the ANSI Z21.1 scope and are not certified by CSA. Clearances of less than 12" (305 mm) must be approved by the local codes and/or by the local authority having jurisdiction.

Page 5 of 6 11 / 18



PROFESSIONAL SERIES, COMMERCIAL-DEPTH, PORCELAIN COOKTOP SURFACE

36-INCH RANGE DIMENSIONS AND CLEARANCE REQUIREMENTS WITH "FLUSH ISLAND TRIM"



⚠ As defined in the "National Fuel Gas Code" (ANSI Z223.1, Current Edition). Clearances from non-combustible materials are not part of the ANSI Z21.1 scope and are not certified by CSA. Clearances of less than 12" (305 mm) must be approved by the local codes and/or by the local authority having jurisdiction.

These warranties give you specific legal rights and you may have other rights that vary from state to state. Full warranty and limited warranty from date of installation. For complete warranty details, refer to your Use & Care manual, or ask your dealer.

Specifications are for planning purposes only. Refer to installation instructions and consult your countertop supplier prior to making counter opening. Consult with a heating and ventilation engineer for your specific ventilation requirements. For the most detailed information, refer to installation instructions accompanying product or write to Thermador indicating the model number. Specifications are correct at time of printing. Thermador reserves the right to change product specifications or design without notice. Some models are certified for use in Canada. Thermador is not responsible for products that are transported from the U.S. for use in Canada.

 $1\,800\,735\,4328\,|\,\text{USA THERMADOR.COM}\,|\,\text{CANADA THERMADOR.CA}\,|\,\text{@}2018\,\text{BSH HOME APPLIANCES CORPORATION. ALL RIGHTS RESERVED.}$

Page 6 of 6 11 / 18